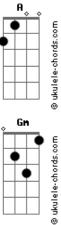
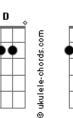
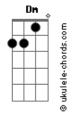
The Smashing Pumpkins - Never let me down again

Tom: A	Those are basically all the keyboard lines. The lyrics are:
1	Dm C Griff Dm C Griff
G1, D ("Grunge") tuning, clean tone	Dm C Griff Dm C Gm Bb
repeat	Dm C Griff
2	Riff 2: Dm C G riff Cm Bb
G2, clean tone	Gm F Cm Bb
enter with drums	Gm F Never want to put my feet back down on the ground
repeat a few times	Riff 1: Dm C F Eb
3	Dm C Griff
Lead fill cont.	Dm C Griff Dm C
	Gm Bb Dm C Griff
4	Riff 2: Dm C G riff
G1 and G2	Cm Bb
Verse:	Gm F Cm Bb
	Gm F
Chorus:	Dm C A Gm Dm C A Gm
	Dm C
Outro:	A Gm Dm C
	A Gm Dm C
	A Gm
repeat with addded bends	For playing guitar, I highly suggest you to play the ending chords in this manner, as it does add gloom to the song:
The intro is: G riff	Dm C A Gm
The Riff 1 chords and lines are:	Dm C F Eb - [335553]; G - [355433] Dm C F Eb
Dm C F Eb	Dm C G G Dm C
	G
The Riff 2 chords (featured at the end of the chorus and	Dm C G Dm C
mostly at the end of the verse when the song goes into the Cm, Bb, Gm, F progression):	A Gm Dm C G
Dm C G riff	Cm Bb Gm F
	Cm Bb Gm
For the chorus (the <mark>Cm</mark> part), the keyboard plays:	F
Cm Bb Gm F	Dm C F Eb
	[Dm C A Gm]
	[Dm C A Gm]


Acordes

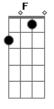




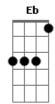

















© ukulele-chords.com

G

© ukulele-chords.com



Bb

© ukulele-chords.com

Cn